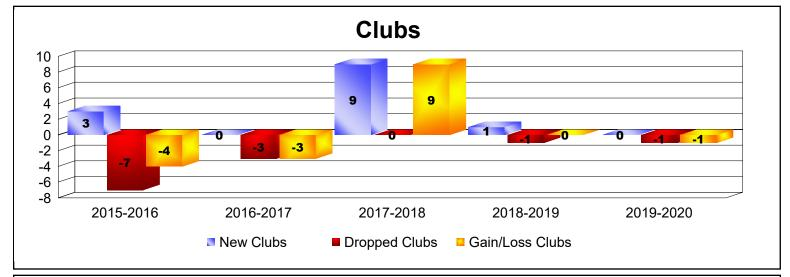
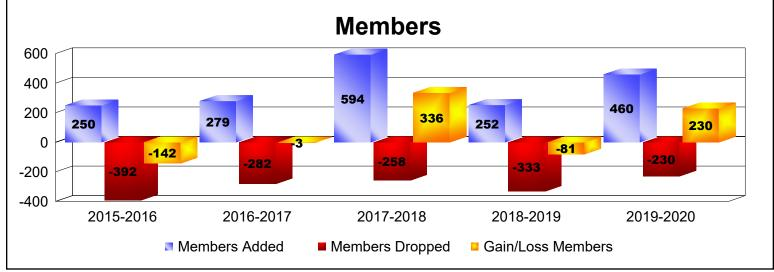
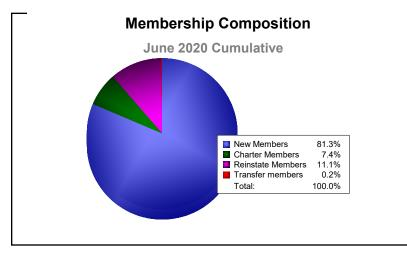
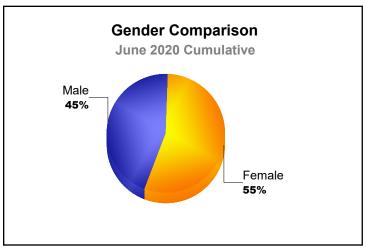
District 301D2 As of June 2020 Cumulative

| Year | New Clubs | Dropped Clubs | Gain/ Loss Clubs | New Members | Charter Members | Reinstate Members | Transfer Members | Total Member Added | Total Members Dropped | Gain/ Loss Members |
|-----------|--------------|------------------|------------------------|----------------|--------------------|----------------------|---------------------|--------------------------|-----------------------------|--------------------------|
| 2015-2016 | 3 | -7 | -4 | 168 | 68 | 12 | 2 | 250 | -392 | -142 |
| 2016-2017 | 0 | -3 | -3 | 233 | 12 | 25 | 9 | 279 | -282 | -3 |
| 2017-2018 | 9 | 0 | 9 | 345 | 229 | 5 | 15 | 594 | -258 | 336 |
| 2018-2019 | 1 | -1 | 0 | 201 | 45 | 4 | 2 | 252 | -333 | -81 |
| 2019-2020 | 0 | -1 | -1 | 374 | 34 | 51 | 1 | 460 | -230 | 230 |
| Average | 3 | -2 | 0 | 264 | 78 | 19 | 6 | 367 | -299 | 68 |









MBR0065 Page 1 of 1 7/7/2020 3:47:02AM